## **Exploring the Thermoelectric Potential of Trigonal MgS<sub>2</sub>: A Computational Investigation Using DFT and Boltzmann Transport Theory**

## Oyebola Olusola Olurotimi, Belewu Fatai Damilola, Balogun Rilwan Oluwanishola, Adegboyega Anthony Babajide and Oyebode Daniel Oluwatimilehin Received: 18 January 2024/Accepted: 02 May 2024 /Published: 06 May 20

Abstract: There has been a shift toward the *cost-effective* development of and environmentally friendly technologies, due to increased energy demand and attendant environmental degradations. Among these technologies, significant progress has been made in the field of thermoelectricity. Thermoelectric materials are recognized for their proficiency in converting waste heat energy into electricity, with their efficiency commonly assessed using the ZT (Fig. of merit) value.. This study investigates the thermoelectric properties of chalcogenide magnesium sulfide (MqS<sub>2</sub>), with trigonal lattice structure, using Density Functional Theory (DFT) in conjunction with the Boltzmann Transport Theory. The initial assessment of structural and thermoelectric properties employs the Generalized Gradient Approximation (GGA) based on the Perdew–Burke– Ernzerhof approximation (GGA-PBE).

The results indicate that the studied compounds characteristics of a *p*-type exhibit semiconductor. The structural confirmation of  $MgS_2$  reveals a trigonal configuration. The absolute value of the Seebeck coefficient demonstrates an increase with rising temperature across the measured range (100electrical 400K). Simultaneously, the conductivity exhibits a monotonically decreasing trend with increasing temperature, indicative of degenerating conduction behaviour. The power factor exhibits an upward trajectory with increasing temperature, consequently leading to an augmented dimensionless Fig. of merit ZT. The maximum ZT value observed for  $MgS_2$  is 0.057.

keywords: thermoelectric properties, chalcogenide, DFT calculations, BoltzTrap, Quantum Espresso

## Oyebola Olusola Olurotimi\*

Department of Physics, University of Lagos, Akoka, Nigeria Email: <u>ooyebola@unilag.edu.ng</u> Orcid id: <u>0000-0002-7077-8964</u>

## Belewu Fatai Damilola

Department of Physics, University of Lagos, Akoka, Nigeria Email: qele95@gmail.com Orcid id: 0009-0002-5778-6684

## Balogun Rilwan Oluwanishola,

Department of Physics, University of Lagos, Akoka, Nigeria <sup>2</sup>School of Science and Technology, Pan-Atlantic University, Ibeju-Lekki, Nigeria **Email: rbalogun@pau.edu.ng, Orcid id: 0000-0002-6895-7808** 

# Adegboyega Anthony Babajide

Department of Physics, University of Lagos, Akoka, Nigeria Email: <u>adegboyegababajide@gmail.com</u> Orcid id: 0009-0005-8068-2455

## **Oyebode Daniel Oluwatimilehin**

Department of Physics, University of Lagos, Akoka, Nigeria

Email: <u>dannyoyebode@gmail.com</u> Orcid id: 0009-0002-4897-6988

## 1.0 Introduction

The challenges of the global energy crisis, such as excessive energy consumption, pollution, and the depletion of energy sources, are intricately linked to global warming (Ismail & Ahmed, 2010). Simultaneously, the detrimental emissions associated with fossil fuels pose a significant threat to ecological equilibrium(Jaziri et al., 2020). To address these issues, there is a pressing need for affordable, efficient, and environmentally friendly alternative energy sources, including gas biofuels, solar energy, and devices for electrical energy conversion (Blaha, Maafa, Chahed, Boukli, & Sayade, 2021)

In industrial processes, substantial amounts of waste heat are generated, representing a hitherto untapped resource. The conversion of waste heat to electricity presents a viable solution to the emerging global energy crisis. Traditional thermal energy conversion systems like Rankine engines, characterized by moving parts and maintenance demands, prove impractical for deployment in remote locations. Conversely, thermoelectric energy conversion utilizing thermoelectric materials offers a maintenance-free alternative, as it involves no moving parts (Nag, 2023).

Thermoelectricity, denoting the direct conversion of thermal energy (waste heat) into electrical energy, encompasses three key effects: the Seebeck effect, which induces stress in a material exposed to a temperature gradient, the Peltier effect, which governs heat absorption or release rates, and the Thompson effect, which characterizes changes in heat flux density under an electric current, allowing for the flow of density. The Seebeck effect is harnessed in simple devices like thermocouples for capturing thermal energy (Weera, 2014).

Devices built on the Seebeck effect within thermoelectric systems play a pivotal role in mitigating energy waste by converting waste heat into electrical energy. These established devices offer economic viability and align with modern energy system requirements. Materials such as chalcogenides have garnered significant attention for their versatility and popularity. have consequently gained Extensive research has been conducted on this

class of compounds, focusing on their physical and chemical properties (Blaha et al., 2021)(Tesfaye & Moroz, 2018)(Shi et al., 2019).

There have been experiments carried out to confirm the theoretical predictions of these materials (Gupta, Kumar, Kaur, & Bera, 2020). It is difficult to directly improve the basic materials to enhance thermoelectric efficiency the complex and conflicting due to relationships of these parameters (Nag, 2023). The primary objective of this investigation is to examine both the structural and thermoelectric characteristics of MgS<sub>2</sub>. Notably, and to the best of our knowledge, the thermoelectric properties of this chalcogenide with a trigonal structure have not been explored (Bousnina, Giovannelli, Perrière, Guegan, & Delorme, 2019) These elements are considered less toxic than the commonly used alternatives such as (Pb). contributing lead to a more environmentally friendly condition (Alowa, 2021).

## 3.0 Materials and Methods

Density functional theory (DFT) calculations have been performed [25, 26] utilizing the whole plane wave approach implemented in the Quantum Espresso tool [27]. The generalized gradient approximation of Perdew-Burke-Ernzehof PBE-GGA) approximates the correlation-exchange interaction potential and energy [28, 29]. Also, to get beyond the restrictions of GGA, we have employed the modified Becke-Jonhson (mBJ) technique [30]. The wave function was enlarged to  $l_{max} =$ 10 in the harmonic spherical basis set for the non-overlapping muffin-tin spheres. The wave function was enlarged in the interstitial areas using a plane wave basis set with a cut-off parameter of  $RMTK_{max} = 8$ , where  $K_{max}$ denotes the biggest K-vector in the first Brillouin zone and RMT is the smallest muffintin radius. We set the muffin-sphere radius to 2.0, 2.2, 2.4 a.u for S and Mg atoms



respectively. To separate the core states from valence ones, cut-off energy is set to be 60.0 Ry. The Brillouin zone integration is completed over a Monkhorst-Package [31, 32] with  $12 \times$  $12 \times 12$  k-mesh. The convergence criterion of the self-consistent total energy is taken to be  $10^{-4}$  Ry. The dense k-mesh of  $15 \times 15 \times 15$  was used to obtain accurate thermoelectric properties, which are calculated with semiclassical Boltzmann theory and constant relaxation time approximation asset in BoltzTrap code [33], Next, the thermoelectric properties are studied using DFT in conjunction with the Boltzmann equation. This involves figuring out the power factor, electrical conductivity, and Seebeck coefficient. Additionally, the study aims to investigate the relationship between the electrical and thermoelectric characteristics of MgS<sub>2</sub>'s chemical structure.

#### 4.0 Results and Discussion

The results of the computational studies are presented and discussed as follows:

## 4.1 Structural properties

The analyzed material exhibits a trigonal structure within the space group R3m, as illustrated in Fig. 1. This crystal structure was modelled and observed using the Burai the Quantum Espresso software within calculated framework. The structural parameters align with experimental reports and other previous findings, confirming the reliability of the results (Sahnoun, Bouhani-Benziane, Sahnoun, & Driz, 2017) MgS<sub>2</sub> demonstrates stability with a lattice constant of 6.8 Å. Our calculations show good agreement with prior research (Blaha et al, 2021).

## 4.2 Thermoelectric properties

The thermoelectric properties were investigated using the BoltzTraP code (Berri, 2022). The performance of thermoelectric materials is characterized by a dimensionless parameter known as the Fig. of merit  $ZT = S^2\sigma T/k$ . In this context, the electrical conductivity, thermal conductivity, Seebeck coefficient, and temperature are denoted by  $\sigma$ , k, S and T, respectively.

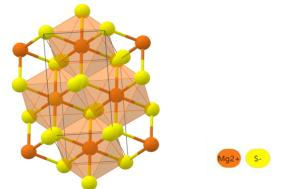
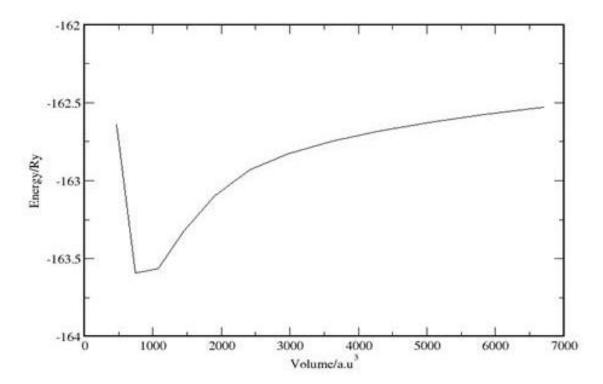


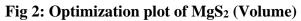
Fig. 1: Trigonal lattice structure of MgS<sub>2</sub> (Materials Project, n.d.)

These parameters were calculated based on the Boltzmann transport theory (Saidi et al., 2023). The relationship between atomic composition and thermoelectric properties is depicted, and Fig. 3 illustrates the variation of ZT with the chemical potential at different temperatures. Positive and negative values of the chemical potential represent concentrations of holes and electrons.

The relationship depicted in Fig. 3 illustrates that the Fig. of merit is temperature-dependent, indicating an increase with temperature. Moreover, a ZT value less than 1 imposes limitations on the accuracy of applications. Generally, improved ZT values are essential to enhance thermoelectric performance (Chang et al., 2020). In Fig. 4, the plot of MgS<sub>2</sub> versus Seebeck (S) at different chemical potentials is presented. Notably, there are both negative and positive values of S, with magnitudes exceeding 20 µV/K. This is beneficial for enhancing the performance of both p-type and n-type carriers. As evident from the graph, the dominant charge carrier type is p-type (since S > 0 at  $\mu = 0$ ) (Ramanathan & Khalifeh, 2018)







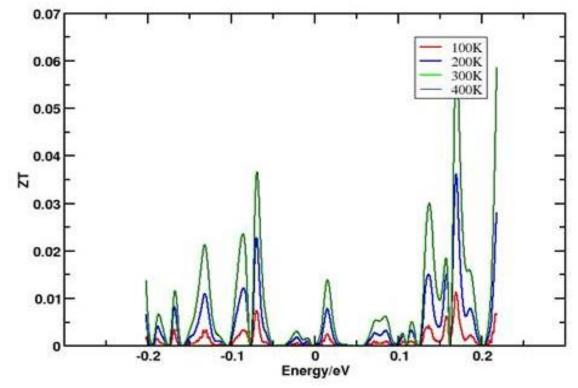


Fig. 3: Plots of figure . of merit against Energy.



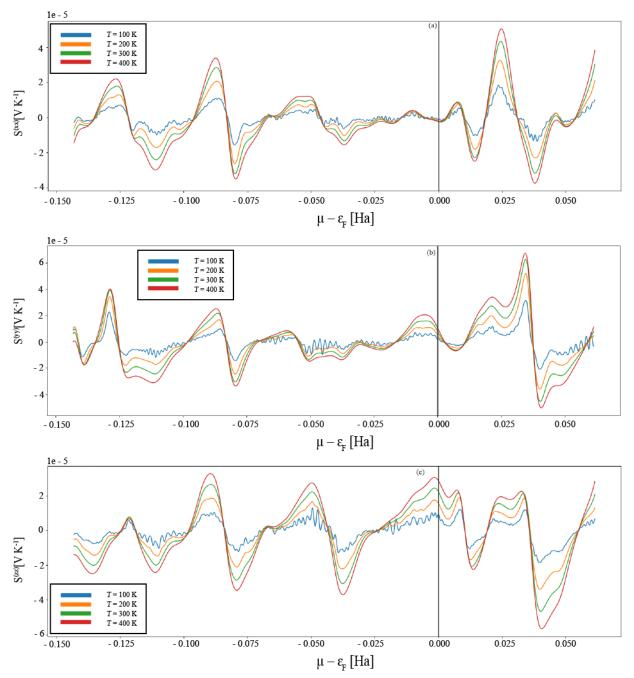


Fig. 4: Calculated Seebeck of MgS<sub>2</sub> for (a) xx component (b) yy component and (c) zz component

In Fig. 4, Seebeck S increases with temperature for  $MgS_2$  compound across the entire range from 100 to 400 K. Understanding the electrical properties of various functional materials, including chalcogenides, poses challenges. However, our theoretical research, employing Density Functional Theory (DFT) combined with Boltzmann theory, enables us to comprehend the relationship between electrical conductivity and chemical structure. Electrical conductivity refers to the measure of a material's ability to conduct an electric current (Khan & Ur, 2018).

The curves depicted in Fig. 5 reveal that at lower temperatures (100 K), the material exhibits enhanced electrical conductivity



compared to higher temperatures. Notably, at elevated temperatures, the compounds exhibit electrical conductivity variations distinct from  $MgS_2$ , particularly in the range of 200 to 400 K.

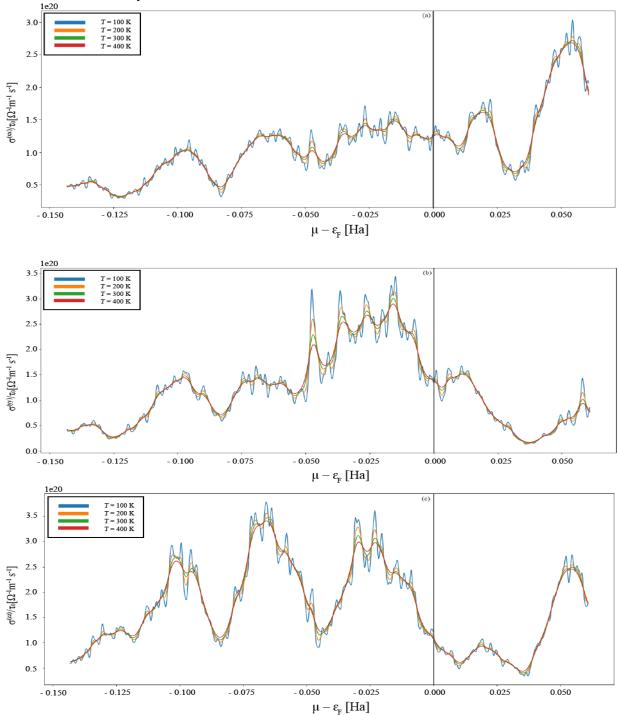


Fig. 5: Calculated Electric conductivity of MgS<sub>2</sub> for (a) xx component, (b) yy component and (c) zz component.



The performance of thermoelectric materials is assessed through the power factor (PF), a crucial thermoelectric parameter that correlates the Seebeck coefficient and electrical conductivity, expressed as  $PF = S\sigma^2$ . Fig. 6 illustrates the power factor of  $MgS_2$  as a function of chemical strength (Khan & Ur, 2018).

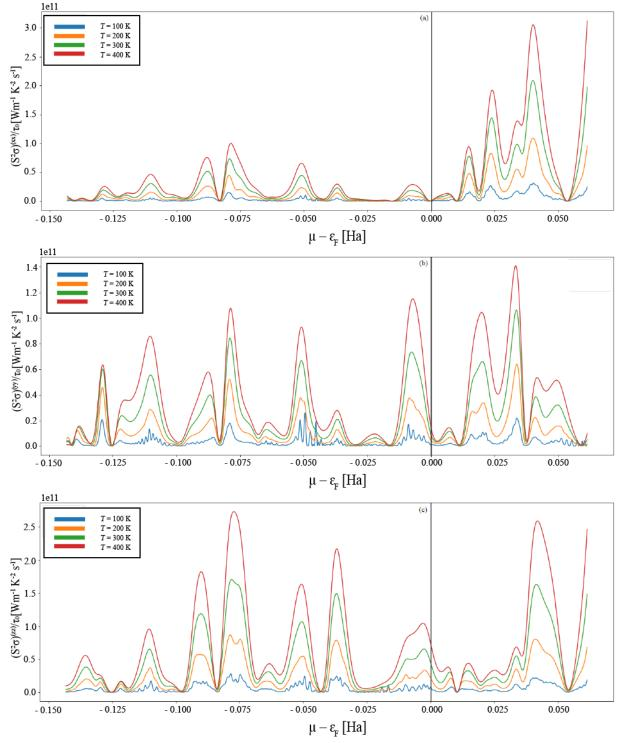


Fig. 6: Calculated Power factor of MgS<sub>2</sub> for (a) xx component (b) yy component and (c) zz component.



For MgS<sub>2</sub>, the power factor demonstrates an increase with rising temperature, reaching its peak at 400 K. Below this temperature, a gradual decrease is observed (Zemzemi, 2023) The graph reveals that p-type MgS<sub>2</sub> exhibits a superior power factor compared to n-type variants, with the highest peaks at 3.06 x 10<sup>11</sup> Wm<sup>-1</sup> K<sup>-2</sup> s<sup>-1</sup> at 0.0408 Ha, 1.409 x 10<sup>11</sup> Wm<sup>-1</sup> K<sup>-2</sup> s<sup>-1</sup> at 0.0340 Ha, and 4.19 x 10<sup>11</sup> Wm<sup>-1</sup> K<sup>-2</sup>

 $s^{-1}$  at 0.0654 Ha at 400 K for the xx, yy, and zz components of the plot, respectively (Jayaraman, Bhat Kademane, & Molli, 2016). The thermal conductivity diagrams presented in Fig. 7 indicate that the material exhibits high thermal conductivity, a characteristic that could impact efficacy potentially its as а thermoelectric material.

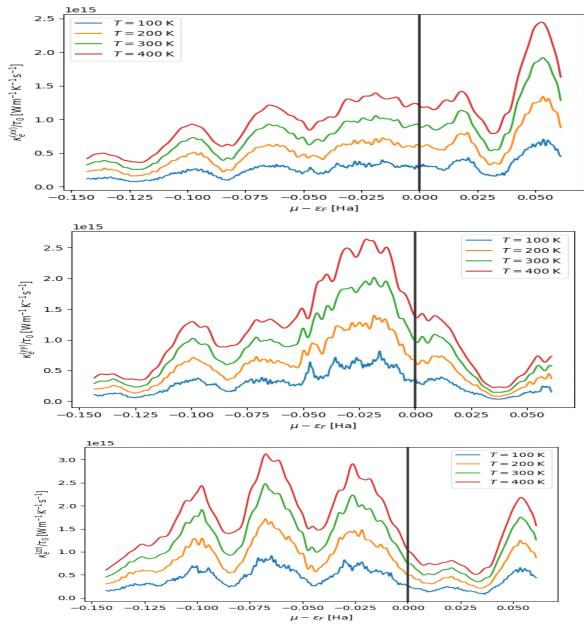


Fig. 7: Calculated thermal conductivity of MgS<sub>2</sub> for (a) xx component (b) yy component and (c) zz component



## 4.0 Conclusion

In this study, we conducted a comprehensive investigation into the structural and thermoelectric properties of trigonal magnesium sulfide (MgS<sub>2</sub>) using Density Functional Theory (DFT) in conjunction with Boltzmann Transport Theory. Our analysis revealed several key findings regarding the thermoelectric behaviour of MgS<sub>2</sub>.

Firstly, our computational simulations confirmed the trigonal lattice structure of  $MgS_2$ , consistent with previous experimental reports. The calculated structural parameters aligned well with experimental data, validating the reliability of our computational approach.

Regarding thermoelectric properties, our results demonstrated that MgS2 exhibits characteristics of a p-type semiconductor. The Seebeck coefficient showed an increasing trend with temperature across the measured range (100-400K), indicating its proficiency in converting waste heat into electricity. However, the electrical conductivity exhibited monotonically decreasing trend a with suggesting increasing temperature, degenerating conduction behaviour.

Furthermore, the power factor, a crucial parameter in assessing thermoelectric materials, exhibited an upward trajectory with increasing temperature. This resulted in an augmented dimensionless Fig. of merit (ZT), reaching a maximum value of 0.057 for MgS<sub>2</sub>. Although this ZT value is less than unity, indicating limitations for power generation applications, it may still find utility in certain applications where a lower ZT is acceptable, such as in refrigeration systems.

In conclusion, our study provides valuable insights into the thermoelectric properties of trigonal MgS<sub>2</sub>, shedding light on its potential for waste heat recovery and energy conversion applications. Future research could focus on enhancing the thermoelectric efficiency of through doping  $MgS_2$ or structural modifications to further optimize its performance.

## 5.0 References

- Alowa F. (2021). Computational Study of the Thermoelectric Performance of Barium Chalcogenide Perovskites.
- Berri, S. (2022). Thermoelectric properties of A2BCl6: A first-principles study. Journal of Physics and Chemistry of Solids, 170, 110940. https://doi.org/https://doi.org/10.1016/j.j pcs.2022.110940
- Blaha, L. F., Maafa, A., Chahed, A., Boukli, M. A. H., & Sayade, A. (2021). The first principle calculations of structural, magneto-electronic, elastic, mechanical, and thermoelectric properties of halfmetallic double perovskite oxide Sr2TiCoO6. Revista Mexicana De Fisica, 114-122. 67. Retrieved from https://api.semanticscholar.org/CorpusID :234287580
- Bousnina, M., Giovannelli, F., Perrière, L., Guegan, G., & Delorme, F. (2019). Ba substitution for enhancement of the thermoelectric properties of LaCoO3 ceramics (0≤x≤0.75). *Journal of Advanced Ceramics*, 8, 519–526. https://doi.org/10.1007/s40145-019-0333-5
- Chang, H.-C., Chen, T.-H., Sankar, R., Yang, Y.-J., Chen, L.-C., & Chen, K.-H. (2020).
  Highly improved thermoelectric performance of BiCuTeO achieved by decreasing the oxygen content. *Materials Today Physics*, *15*, 100248.
  https://doi.org/https://doi.org/10.1016/j.
  mtphys.2020.100248
- Gupta, R., Kumar, N., Kaur, P., & Bera, C. (2020). Theoretical model for predicting thermoelectric properties of Tin chalcogenides. *Physical Chemistry*



*Chemical Physics*, 22. https://doi.org/10.1039/D0CP03117H

- Ismail, B., & Ahmed, W. (2010). Thermoelectric Power Generation Using Waste-Heat Energy as an Alternative Green Technology. *Recent Patents on Electrical Engineering*, 2. https://doi.org/10.2174/18744761109020 10027
- Jayaraman, A., Bhat Kademane, A., & Molli, M. (2016). DFT Study on the Carrier Concentration and Temperature-Dependent Thermoelectric Properties of Antimony Selenide. *Indian Journal of Materials Science*, 2016, 7296847. https://doi.org/10.1155/2016/7296847
- Jaziri, N., Boughamoura, A., Müller, J., Mezghani, B., Tounsi, F., & Ismail, M. (2020). A comprehensive review of Thermoelectric Generators: Technologies and common applications. *Energy Reports*, 6, 264–287. https://doi.org/https://doi.org/10.1016/j.e gyr.2019.12.011
- Khan, T., & Ur, S.-C. (2018). Thermoelectric Properties of the Perovskite-Type Oxide SrTi1–xNbxO3 Synthesized by Solid-State Reaction Method. *Electronic Materials Letters*, 14. https://doi.org/10.1007/s13391-018-0029-y
- Materials Project. (n.d.). Data retrieved from the Materials Project for MgS2 (mp-1185959) from database version v2023.11.1. Retrieved March 28, 2024, from https://nextgen.materialsproject.org/materials/mp-1185959?formula=MgS2
- Nag, A. (2023). Perovskite Oxide Thermoelectric Module - A Way

Forward. *Catalysis Research*, *03*(04), 024. https://doi.org/10.21926/cr.2304024

- Özer, T., Arıkan, N., & Öztürk, A. (2023). Investigation of Structural, Elastic and Thermodynamic Properties of Mgxy2(X=Zn, Cd, Y=Ag, AU, Cu) Alloys by First-Principles Method. https://doi.org/10.2139/ssrn.4457179
- Ramanathan, A., & Khalifeh, J. (2018).
  Enhanced Thermoelectric Properties of Suspended Mono- and Bilayer of MoS 2 From First Principles. *IEEE Transactions* on Nanotechnology, PP, 1. https://doi.org/10.1109/TNANO.2018.28 41640
- Sahnoun, O., Bouhani-Benziane, H., Sahnoun, M., & Driz, M. (2017). Magnetic and thermoelectric properties of ordered double perovskite Ba2FeMoO6. *Journal* of Alloys and Compounds, 714, 704.
- Saidi, A., Mabrouki, A. E., Dhahri, R., Dhahri, E., Khirouni, K., & Costa, B. (2023). Electronic, electrical and thermoelectric properties of Ba0.95Ca0.05Ti0.95Y0.05O2.975 compound: Experimental study and DFTmBJ calculation. *Heliyon*, 9, e18780. https://doi.org/10.1016/j.heliyon.2023.e1 8780
- Shi, Y., Sturm, C., & Kleinke, H. (2019). Chalcogenides as thermoelectric materials. *Journal of Solid State Chemistry*, 270, 273–279. https://doi.org/https://doi.org/10.1016/j.j ssc.2018.10.049
- Tesfaye, F., & Moroz, M. (2018). An Overview of Advanced Chalcogenide Thermoelectric Materials and Their Applications. *Journal of Electronic*



Research and Application, 2, 28–41. https://doi.org/10.26689/jera.v2i2.337

- Weera, S. (2014). Analytical Performance Evaluation of Thermoelectric Modules Using Effective Material Properties. Retrieved from https://api.semanticscholar.org/CorpusID :107854702
- Zemzemi, M. (2023). A computational study of the electronic and thermoelectric properties of metal halide cubic perovskites CsBX <sub>3</sub> (B = Ge, Sn, Pb and X = Cl, Br, I). *Lithuanian Journal of Physics*, 63(2). https://doi.org/10.3952/physics.2023.63. 2.4

## **Compliance with Ethical Standards**

#### **Declarations**:

The authors declare that they have no conflict of interest.

## Data availability

All data used in this study will be readily available to the public.

### **Consent for publication**

Not Applicable.

### Availability of data and materials:

The publisher has the right to make the data public.

#### **Competing interests**

The authors declared no conflict of interest.

#### Funding

The authors declared no source of funding.

### **Authors' Contributions**

**Dr. O.O. Oyebola** conceptualized the idea and proofreading, **Rilwan Balogun** prepared the methodology, assist in computation and manuscript editing, **Beelewu Damilola** prepared the manuscript and computation of the compound, **Oyebode Daniel** assists in computation while **Adegboyega Babajide** assists in computation and proofreading of manuscript.

